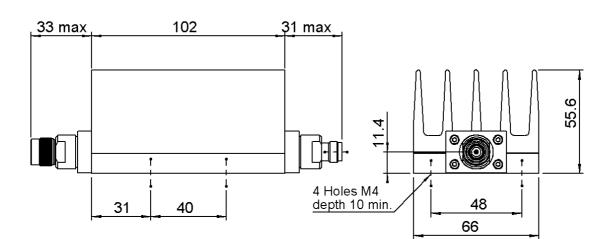
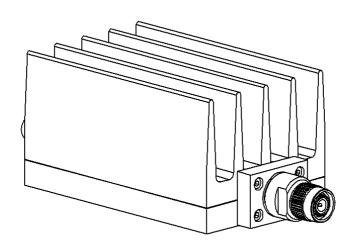
# TNC ATTENUATOR 3 DB 2 GHZ 80/100W

**R417.903.128**Series: **ATTENUATOR** 





All dimensions are in mm.



COMPONENTS	MATERIALS	PLATING(μm)
BODY MALE CENTER CONTACT FEMALE CENTER CONTACT OUTER CONTACT INSULATOR GASKET SUBSTRATE RESISTOR OTHERS PARTS	STAINLESS STEEL BERYLLIUM COPPER BERYLLIUM COPPER  PTFE SILICONE RUBBER ALUMINA THICK FILM ALUMINIUM	PASSIVATION GOLD 1.3 OVER NICKEL2 GOLD 1.3 OVER NICKEL2 BLACK PAINTING

Issue: 0843 A

In the effort to improve our products, we reserve the right to make changes judged to be necessary.



## TNC ATTENUATOR 3 DB 2 GHZ 80/100W

**R417.903.128**Series: **ATTENUATOR** 

#### **ELECTRICAL CHARACTERISTICS**

Frequency (GHz)	DC - 1	1 - 2
V.S.W.R (≤)	1.10	1.25
Deviation(±dB)	1.0	1.0

Operating Frequency Range	DC - 2	GHz
Impedance	50	Ω
Nominal Attenuation	3	dB
Peak power at 25°C (1µs, 1‰)	5000	W
Average power at 25°C	80	W (Free Air Cooled)
	100	W (Conduction Cooled)
For conduction cooling, a plate 1000 cm2 x 3 mm(156 sq in*1/8) min, is required		

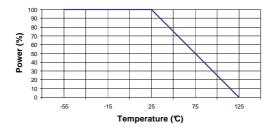
## **MECHANICAL CHARACTERISTICS**

Connectors	TNC	Male Female	MIL-C 39012
Weight	615,1900 g		

### **ENVIRONMENTAL CHARACTERISTICS**

Operating temperature range	-55 /+125 °C
Storage temperature range	-55 /+125 °C

#### Power derating Versus temperature



### **SPECIFICATION**

## **OTHER CHARACTERISTICS**

